
# Mastering Downwind Roundings in Sailing: Tactics, Techniques, and Finishing Strategies

As the wind rushes through your sails, you approach the downwind mark, a pivotal point in any sailing race. Rounding this mark cleanly and efficiently can make or break your race. In this article, we will delve into the world of downwind mark rounding, exploring the strategies, techniques, and winning approaches to help you cross the finish line with victory.

#### **Understanding Downwind Mark Rounding**

Downwind mark rounding differs significantly from upwind rounding. The key difference lies in the boat's speed and the angle of sail to the wind. When sailing downwind, boats typically reach higher speeds, making it crucial to maintain control while executing the turn. Additionally, the wind is coming from behind, requiring adjustments in sail trim and steering to avoid luffing or stalling.



### North U. Performance Racing Tactics - Downwind, Mark Rounding & Finishing by Bill Gladstone

Language : English File size : 18492 KB : Enabled Text-to-Speech Screen Reader : Supported Enhanced typesetting: Enabled Word Wise : Enabled Print length : 197 pages Lending : Enabled



The objective of downwind mark rounding is to smoothly change direction while maintaining speed and minimizing the distance lost. This involves a series of maneuvers, including gybing, trimming the sails, and controlling the boat's heel.

#### **Tactics for Downwind Mark Rounding**

Successful downwind mark rounding requires a combination of strategic thinking and technical execution. Here are some key tactics to consider:

- Position Yourself Advantageously: Before approaching the mark, assess the wind conditions and boat positioning. Aim to be on the favored side of the course, where you can benefit from stronger winds or clear air.
- Plan Your Gybe Early: Determine the most suitable point to gybe based on the wind angle, boat speed, and distance to the mark. Execute the gybe cleanly, ensuring a smooth transition and maintaining control.
- Control Your Heel: As you round the mark, keep your boat at an optimal heel angle to balance speed and stability. Adjust your sails and body weight accordingly.
- Trim Your Sails for Downwind: Make appropriate sail adjustments, such as easing the mainsheet and trimming the jib, to maximize speed downwind.
- Anticipate Traffic: In crowded races, be aware of other boats and anticipate their maneuvers. Communicate with your crew to avoid collisions and capitalize on openings.

#### **Techniques for Downwind Mark Rounding**

In addition to tactics, there are specific techniques that can enhance your performance during downwind mark rounding:

- Use a Racing Mark: If available, utilize a racing mark to guide your approach and ensure precision in rounding.
- Maintain a Steady Helm: Keep the helm steady as you approach and round the mark, avoiding erratic movements that can destabilize the boat.
- Trim for Speed: Prioritize speed over pointing high. Ease the mainsheet and adjust the jib to find the optimal sail settings for maximum downwind performance.
- Communicate Effectively: Clear communication between the helmsperson and crew is essential for coordinating the maneuvers and adjusting sails.
- Practice Regularly: Downwind mark rounding requires practice to develop proficiency. Dedicate time to honing your skills in different wind conditions.


#### **Finishing Strategies After Downwind Mark Rounding**

Once you have successfully rounded the downwind mark, it's time to focus on finishing strong. Here are some finishing strategies to consider:

- Choose the Optimal Course: Consider the wind direction and potential shifts to determine the best course towards the finish line.
- Maximize Speed: Maintain high boat speed by trimming your sails and controlling your heel angle effectively.

- Protect Your Position: Defend your position against competitors while avoiding risky maneuvers that could compromise your lead.
- Communicate with Your Crew: Keep your crew informed about your intentions and encourage them to stay focused until the end.
- Visualize Victory: Maintain a positive mindset and visualize yourself crossing the finish line in first place.


Downwind mark rounding is an intricate skill that requires a combination of tactics, techniques, and finishing strategies. By understanding the principles outlined in this article, you can improve your performance on the racecourse and increase your chances of victory. Remember to practice regularly, stay focused, and execute your maneuvers with precision. With dedication and perseverance, you can master the art of downwind mark rounding and become an unstoppable force on the water.



### North U. Performance Racing Tactics - Downwind, Mark Rounding & Finishing by Bill Gladstone


★ ★ ★ ★ ★ 4 out of 5 Language : English File size : 18492 KB Text-to-Speech : Enabled Screen Reader : Supported Enhanced typesetting: Enabled Word Wise : Enabled Print length : 197 pages Lending : Enabled





# **Balancing Your Hormones Naturally: Regaining Fertility and Living a Better Life**

Hormones play a vital role in our overall health and well-being. They regulate everything from our metabolism and digestion to our sleep patterns and fertility. When...



# Random Forest Encounters: Random Encounter Tables for Fantasy Tabletop RPGs

Enrich Your Campaign with Endless Possibilities Embark on extraordinary adventures...